





### Lifetime Warranty

Durably made and long-lasting beauty



### Waterproof

Suitable for any room in your home



### Kid-Friendly

Hygienic and safe for families



Pet-Friendly

Scratch-resistant and easy to clean

## Contents

Inspired by Nature	2
Crafted for Your Home	
Ty Pennington x Karndean	
Better by Design	
From Our Home to Your Home	
Sustainability	
Karndean Design Aesthetics	
Create a Designfloor	18
1. Imagine Your Space	20
2. Design Ideas	22
More Design Ideas	
Installation Formats at a Glance	
3. Choose Your Installation Format	
Rigid Core	28
Gluedown	
Loose Lay	
Let's Talk Color Inspiration	
4. Choose Your Color	36
Choose the Floor that Suits Your Style	44
Art Select Woods and Stones	46
Korlok Select Woods and Stones	62
Korlok Reserve Woods	80
Van Gogh Woods	88
Opus Woods and Stones	98
Knight Tile Woods and Stones	112
Karndean LooseLay Woods and Stones	122
Our Ranges at a Glance	134
Design Strips	148
Decorative Features	
Decorative Borders	
Cleaning and Maintaining Your Karndean Floor	152
Homeowner Help Online	153







# Lovingly Crafted For Your Home

Hawaiian koa. French oak. Greek and Italian marble.

Our product-design team travels the world curating the natural materials that inspire our flooring. Through craftsmanship, artistry and attention to detail, they capture the unique characteristics of wood and stone in exquisite detail, in some cases applying techniques such as staining, brushing and scraping to create the perfect look.

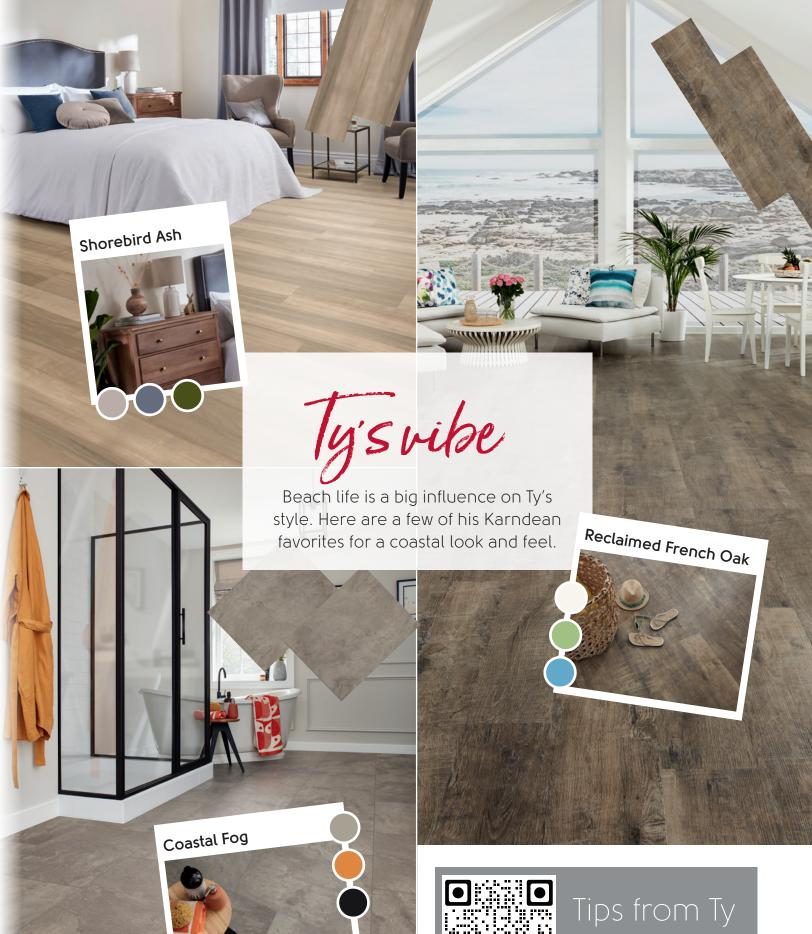
Every design is a Karndean original, each with a story as unique as your style.



## Designer. Carpenter.

# Award-winning Whost.







Scan QR code for videos from Ty.





### Pet-friendly

Muddy paws or household accidents
– Karndean is scratch-resistant,
waterproof and easy to clean.



### Kid-friendly

Enjoy the peace of mind of a safe, comfortable space to play.



### Durable

K-Guard+® surface treatment protects against everyday wear and tear.



### Waterproof

Our flooring is impervious to spills and splashes – it won't swell, warp or crack when exposed to water.



### Phthalate free

Karndean flooring is phthalatefree and safe for your home.



### Low maintenance

Sweep with a broom, then mop with a pH neutral solution to clean. No harsh chemicals, waxing or machinery are needed.



### Quieter spaces

Our rigid core and loose lay flooring reduces noise to lower floors by up to 25 dB – perfect for upstairs bedrooms and playrooms.



### Lifetime warranty

Buy with confidence. Your Karndean floor is backed by a lifetime residential warranty.



# From Ourtome...

### It all began in 1973 when a former flooring installer created a small business from his family home.

With the belief that luxury vinyl flooring shouldn't just be practical, it needed to be beautiful as well, Karndean was formed. The team set out to travel the world, seeking inspiration from natural materials for what now are the most realistic luxury vinyl flooring products on the market.

The Karndean team worked out of that house for several years with the family's trusty dog Smokey, the Great Dane who is still present on Karndean's logo today. For the family and Karndean's early employees — many who are still working with us today — these years bring back many fond memories. Today, Smokey embodies the shared qualities of a Great Dane and a Karndean floor - unmistakable, protective, dependable, loyal and a pillar of the household.

Now stretching across the globe, beyond the walls of the original house, the Karndean family and employees continue to move forward with the same passion to deliver beautiful, innovative designs for your home.



# to your Home

Designing your home can be overwhelming. There are many elements that must fit together, from furniture to flooring, to fixtures and everything in between. Where to begin?

We begin a new design with an inspiration, and we are most inspired by nature. What's your design motivation? Is it aesthetic, such as a throw pillow or

the perfect paint chip? Or is it lifestyle, a place where you can dance in your pajamas and your babies (both two- and four-legged) can roll around and play?

No matter what drives you, Karndean was created with your needs in mind. We see flooring differently and by combining our original features with cutting edge design, you can create a simply beautiful floor that you will love for a lifetime.



Our simple method will help you navigate the selection process and design your perfect floor, taking you beyond picking a color and measuring the room. Let's get started!



### Personalized recommendations

Answer a few quick questions about your project to receive instant recommendations for your new floor.

Scan the QR code to get started.

## The Promise of a Better Tomorrow

Sustainability is a journey, and there are no shortcuts. But we know now's the time for everyone to begin taking bigger steps. Ours is a promise to think differently, act decisively, and create real change.

It's a promise to Evolve.



#### Confront climate change

Reducing our carbon footprint through energy efficiency and use of renewable energy.

#### Reducing GHG emissions

The Science Based Targets initiative (SBTi), an international corporate climate-action organization, has approved our targets for greenhouse gas emissions reductions, validating that our nearterm targets are aligned with the reductions necessary to prevent catastrophic global warming:

We are committed to reducing absolute Scope 1 and Scope 2 emissions 42% by 2030.

#### Renewable energy and energy efficiency

All manufacturing facilities have installed or are investing in renewable energy generation and energy-efficient technology:

- Solar panels
- Locally sourced biomass for heating
- Closed-loop water system on production line



#### Health & well-being

Ensuring the health and safety of those involved with manufacturing and use of our products.

#### Safe products

- Free from heavy metals and unsafe phthalates
- FloorScore® certified for post-installation indoor air quality
- Rated A+ for volatile organic compounds
- Water-based or solvent-free adhesives with very low VOC emissions



### Inclusion & diversity

Nurturing an equitable, inclusive and diverse workplace culture through engagement and education.



#### Supply chain transparency

Including third-party certifications for environmental and social responsibility.

#### ISO 14001

All factories that manufacture our products are certified to the ISO 14001 environmental standard, which provides a framework for measuring and reducing environmental impact.

#### Safe working conditions

We commission independent factory audits for:

- Working conditions
- Hours worked
- Workplace health and safety

#### **Environmental Product Declarations**

We have environmental product declarations for all of our products - independently verified reports based on life cycle assessments of environmental impact.



#### Education

Educating employees about the importance of sustainability, helping them understand what role they play and increasing likelihood of achieving our goals.



### Sustainable use of resources

Conserving natural resources and using postindustrial recycled materials.

#### Recycled material

All products use as much as 50% recycled PVC in the backing layers, with material derived from post-production waste such as offcuts.

# KARNDEAN DESIGN AESTHETICS

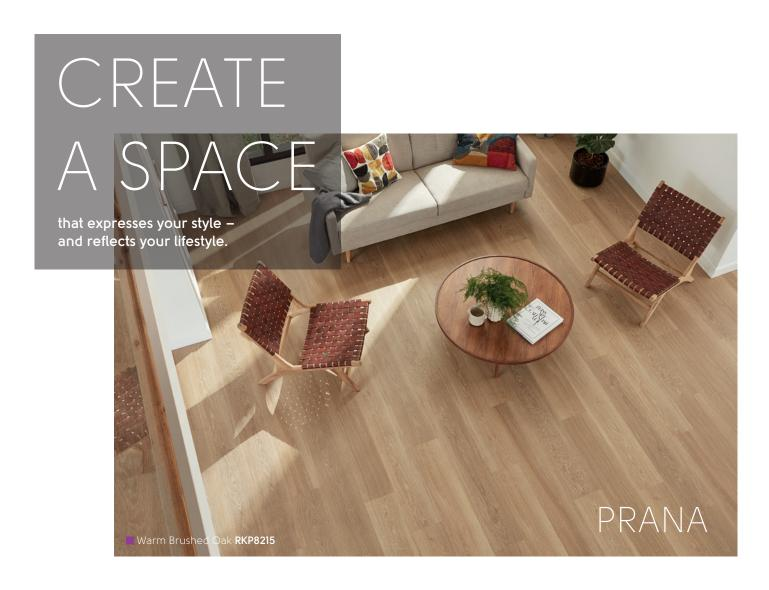
### The Synthesis of Style + Mood

Your home is an expression of your style. It's why we travel the world, seeking out the beautiful woods and stones that inspire our luxury vinyl flooring.

In the hands of our talented design team, those woods and stones are used to craft flooring of different colors, textures and character, providing stylish options for a variety of interior design aesthetics.

Every wood and stone design is a Karndean original, each as unique as your style.





The character, color and texture of our original flooring designs are carefully chosen to complement larger interior design aesthetics - holistic perspectives that shape the look, feel and function of an entire space.

Our design aesthetics are continually influenced by the world around us. Changing behaviors, attitudes and values are represented through design choices for colors, textures, shapes and forms.

### Which design aesthetic matches your style – and your lifestyle?

Use it to choose a floor you'll love for a lifetime.



### BALANCE | COMFORT | RENEWAL








### Design Principles

- Earth tones
- Texture
- Coziness











- Achieve balance
- Space to recharge
- Sense of security











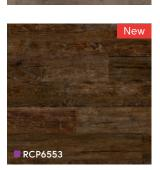




### Flooring Styles

- Warm, natural-toned wood looks
- Rustic and weathered
- Slate and concrete looks





□ LLT200








## IN CTRL

Technology is seamlessly integrated with everyday life, allowing us to remain connected in the ways we choose – or to tune out the noise entirely. A constant presence, technology remains sleek and unobtrusive in form, each new iteration more refined than the last. In our homes, the influence translates to an "optimization" of the space, where every design choice is intentional, favoring fine-tuned function and understated luxury over excess and indulgence. The elegant minimalism is an exercise in control, creating a sense of order when life, and the world at large, can be loud and chaotic.





CONFIDENCE | ASSUREDNESS | PURPOSE








### Design Principles

- Minimalist
- Smooth textures
- Sleek styling
- Clean lines



































### Flooring Styles

• Clean and neutral

• Minimal variation





### INSPIRATION | ESCAPE | STIMULATION







## Design Principles





Available in 2025



Available in 2025



# Emotional Benefits



- Enhance mood
- Stimulate imagination





Available in 2025



CH-KP94

SCB-CH-KP94

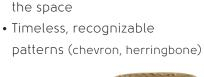




KP96 SCB-KP96-6







Flooring Styles

• Traditional looks to ground



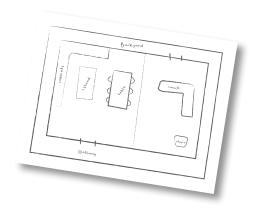








Create More Than a Floor, Create a Designfloor



### Imagine your space

Something as simple as drawing a picture of your space will put you in a creative mindset.



### Design ideas

Take inspiration from our installation patterns guide to design your floor.



### Which installation format and color?

With more than 180+ colors across three installation formats, we're sure to have a floor that fits your design style.

# 1. Imagine Your Space

On the next page, draw the space that you will be updating by following the example below.

Start with the shape of your space and entry points.



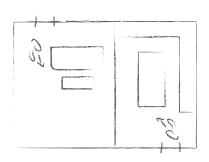
How do you walk through the room?

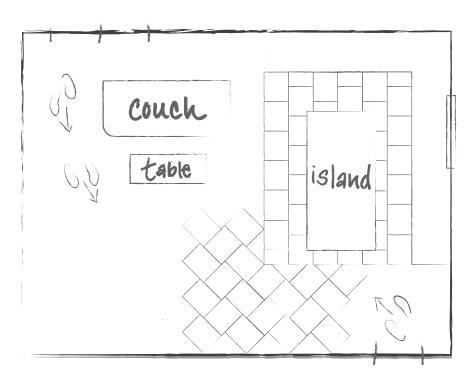


Are there any adjoining rooms?





Sketch fixtures in your space.





Take your space from sketch to reality.



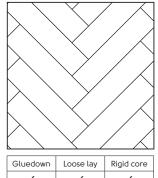


# 2. Design Ideas

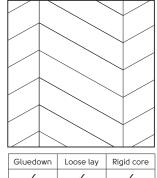
### Choosing Your Installation Pattern

It's not just the floor you choose, but the direction you lay it that makes a lasting impression. So how do you know which way you should lay your floor? Keep these pattern options in mind as you browse our three product constructions, as select floors cannot be laid in all of these patterns. Use our pattern guide for inspiration or to share with your local retailer.

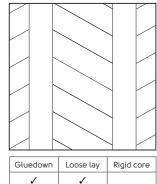




Chevron

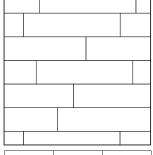


Broken Chevron



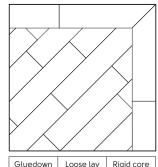






Gluedown	Loose lay	Rigid core
/	/	/

Diagonal with Border

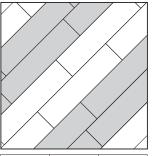


Gluedown	Loose lay	Rigid core
,	,	

### Adding a Border

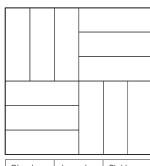
Something as simple as adding a border around the perimeter of the room or permanent fixtures such as a kitchen island can make an impact!

Striped (2-color)



Gluedown	Loose lay	Rigid core
/	/	/

#### Block




Gluedown	Loose lay	Rigid core
✓	✓	

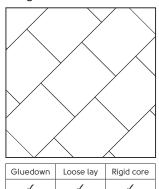
■ Natural Walnut **WP326** with DS03 10mm design strip

### STONE

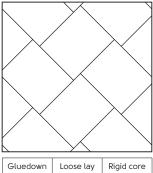





### Diagonal



Herringbone



### Striped (2-color)




Gluedown	Loose lay	Rigid core
/	/	✓



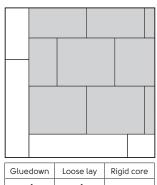
### MIXED

Striped (Wood and Stone)



with Stone Inset

Wood Frame





## More Design Ideas Choosing Design Components

Add a personal touch to your gluedown floor with our variety of design components. See our offering starting on page 148.



### Design Strips

Design strips are narrow pieces of luxury vinyl tile which can be installed between our planks and tiles or used to create a slim border or inlay. They allow you to add visual interest to the design of your floor by adding a grout

> effect between tiles or between planks for a ship lap effect. The beauty of our strips versus real grout is that they won't stain or fade, and they don't have to be sealed.

Design strips are available in a variety of colors and widths. The wider the strip or bolder the color, the more impact. The choice of color is completely up to you.



Using design strips to create a border is also a popular way to frame your room. Use three or more strips to create a tramline border or keep it simple by using just one strip as a keyline border. Our brochure has examples throughout of how design strips can be used by themselves or in multiples to add a border around the room.



and 10mm design strips

Design Tip

Choose a contrasting strip color to make the color of the product stand out.

### **Decorative Borders**

To add a finishing touch to your design or to frame permanent fixtures, like a kitchen island, consider incorporating a decorative border.

Our decorative borders typically feature two colors: the background color will match your main floor and a contrasting color as the pattern within the border.

Some floors have more than one corresponding border. Use our colorful range key and product code listings on page 150 to discover available options.

If you don't see a pre-designed border that suits your floor or your style, ask your retailer about creating a custom border.





## tesign lip

Add design strips between planks for a grouted look that adds style to any space.

# Looking for a custom design?

If you're looking for a completely unique feature, your retailer can help you sketch out your idea and create a custom feature design.



## Installation Formats at a Glance

Our flooring is available in three installation formats: rigid core, gluedown and loose lay.

### Rigid core

### Choose rigid core when...

- You want superior acoustics, such as in loft conversions or upstairs rooms.
- You want a quick installation.
- You want to install over an existing floor such as ceramic tiles or floorboards, or uneven subfloor.
- You have a damp subfloor, sometimes found in new builds or extensions.

See page 28 for more details.



Click-locking mechanism



Reduces noise transfer



Quick and easy to install



Installs over most existing hard floors













### Gluedown

### Choose gluedown when...

- You want to create your floor, with different laying patterns, design strips and decorative borders.
- You want to be able to mix stone and wood designs and create a completely bespoke floor.
- You have a completely flat, dry subfloor, prepared by a flooring professional.

See page 30 for more details.



Individually replaceable



Design capabilities



No expansion gap required




Individual, glued down planks and tiles











### Loose lay

### Choose loose lay when...

- · You want to reduce noise transfer, such as in loft conversions or upstairs rooms.
- You want a quick installation.
- You have a smooth or damp subfloor, sometimes found in new builds or extensions.

See page 32 for more details.



Individually replaceable



Quick and easy to install




Reduces noise transfer



K-Wave® friction grip backing







3. Choose your Format

While any of our formats can be installed in any room of the home, you may be wondering what the differences are and how you know which one is right for you.



We offer five industry-leading ranges of rigid core: Art Select, Korlok Select, Korlok Reserve, Van Gogh and Knight Tile.







### Why would you want a rigid core floor?



Floats over existing hard floors:

Rigid core can be floated over most existing hard floor coverings.

Acoustic qualities: The premium, pre-attached acoustic foam backing reduces noise transfer to rooms below, making it perfect for upstairs bedrooms, playrooms or attic/loft conversions.

Quick and easy to install: Clicklocking systems allow the installer to quickly drop and lock planks together, meaning less upheaval and disruption to everyday life.









Contact your local retailer. Go to www.karndean.com/ findaretailer

3. Choose your Format

While any of our formats can be installed in any room of the home, you may be wondering what the differences are and how you know which one is right for you.



Our gluedown ranges are: Art Select, Van Gogh, Opus and Knight Tile.



Why would you want a aluedown floor?



Design options: Our widest range of designs, colors, textures and sizes.



Personalization: With our gluedown ranges, you have complete control over the look of your floor, from the lay pattern to the incorporation of our design strips and borders.



Individually replaceable: Ability to replace individual planks and tiles.



Glued down: Planks and tiles are permanently secured to the subfloor.











Contact your local retailer. Go to www.karndean.com/ findaretailer

3. Choose your Format

While any of our formats can be installed in any room of the home, you may be wondering what the differences are and how you know which one is right for you.



### oose lay



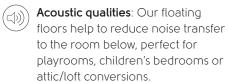
Karndean LooseLay luxury vinyl is designed for fast, easy installation. With our K-Wave® friction-grip backing to hold the flooring in place, only minimal adhesive is required around a room's perimeter. Karndean LooseLay is engineered with SureFit™, proprietary technology that provides dimensional stability, eliminating the need for expansion gaps and transition strips.

Design possibilities are virtually limitless. Karndean LooseLay is easy to cut, allowing you to create custom designs that showcase your unique style. Individual planks and tiles are also easy to remove and replace if damaged by sliding furniture or heavy objects.



Loose lay also provides the most cushion compared with our other installation formats.

Why would you want a loose lay floor?



Quick and easy to install: Benefit from minimal disruption and a quick installation.

Minimal subfloor preparation: This varies by the type of floor you currently have.









Contact your local retailer. Go to www.karndean.com/ findaretailer

## Let's Talk Color Inspiration

When choosing a floor, take into account all of the surrounding materials and finishes. What color will the walls or cabinets be? Will you have stained or white baseboards? All of these items play a part in narrowing down your flooring choices.



## Warm

Warm-toned floors tend to align more with traditional, timeless décor styles and are sure to create an inviting atmosphere.









## Neutral

A neutral floor creates a clean backdrop to design the rest of the space. If you frequently like to change your décor, a neutral floor allows for the widest amount of options.










## Cool

Cool-toned floors best complement contemporary and modern styles and are sure to add drama and sophistication to any room in your home.











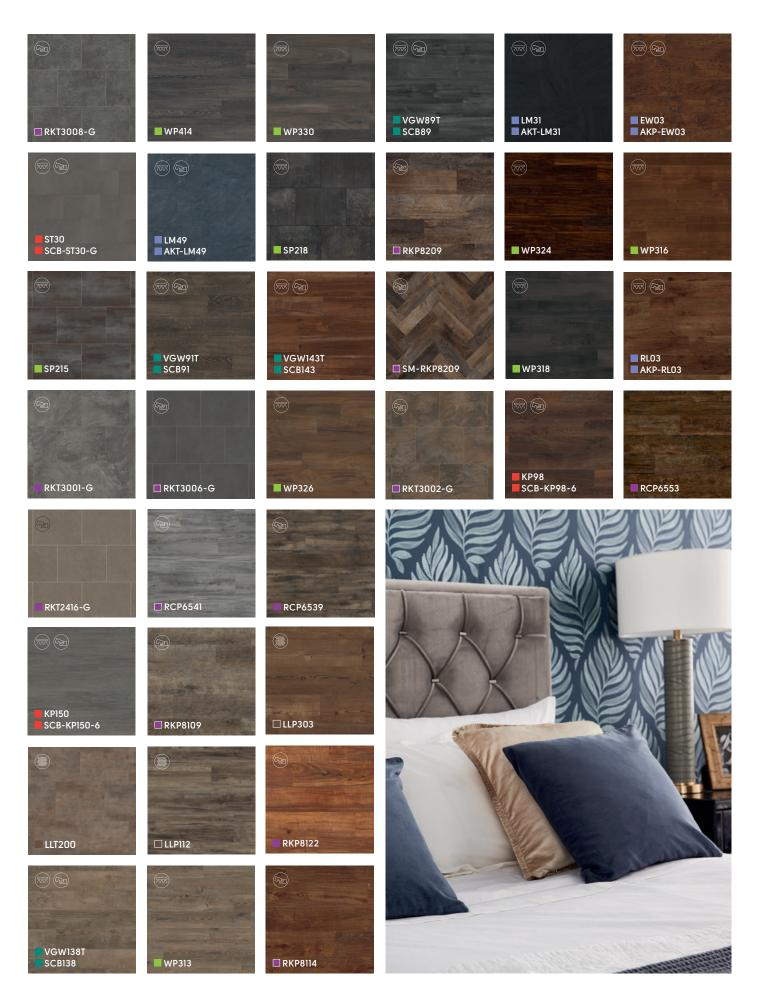
## 4. Choose Your Color


Organized from light to dark, choose the color that fits the vision of your new space.
























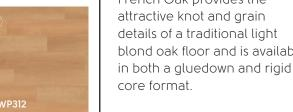










































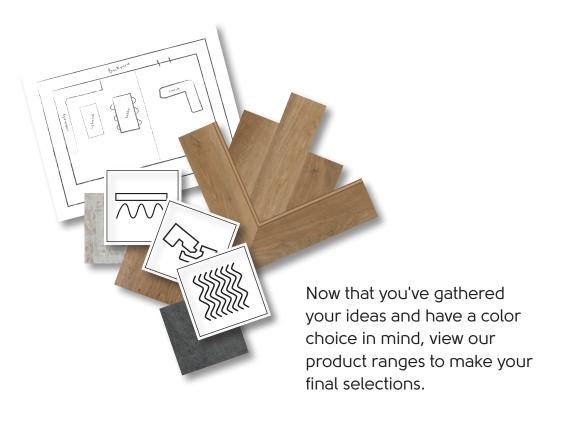









Complete your Designfloor, Choose the Floor that Suits your Style





Inherently Beautiful and

Full of Character













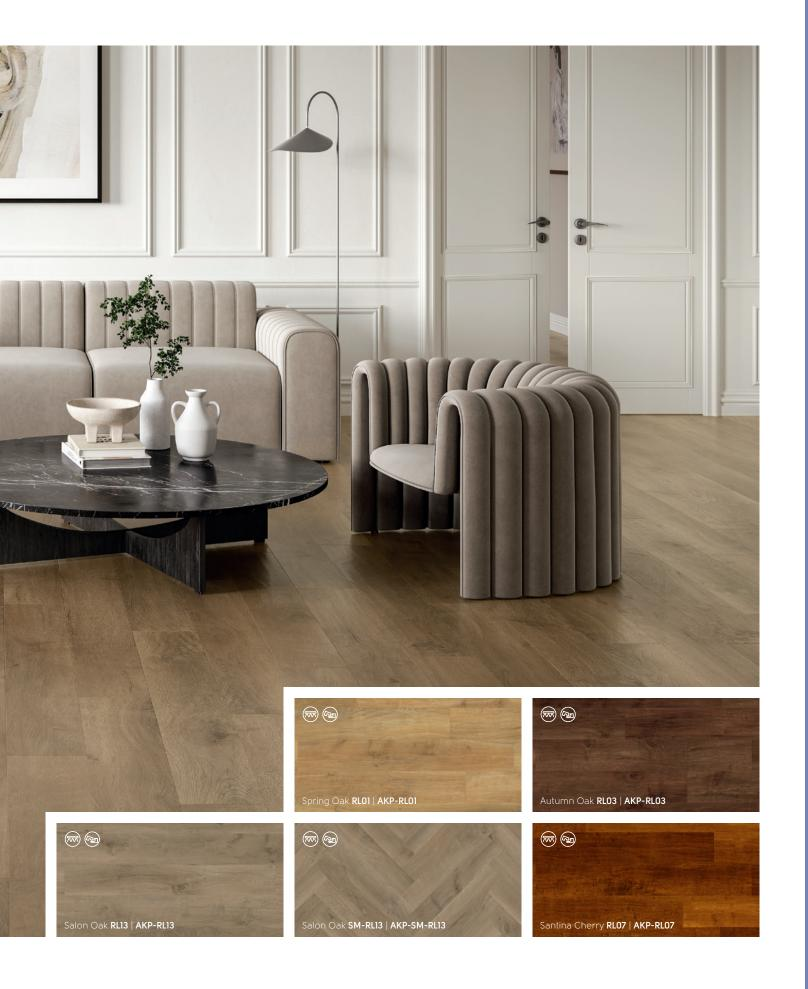








两 = available in GLUEDOWN product 🕴 🕪 = available in RIGID CORE product









🕽 = available in GLUEDOWN product 📗 🐿 = available in RIGID CORE product













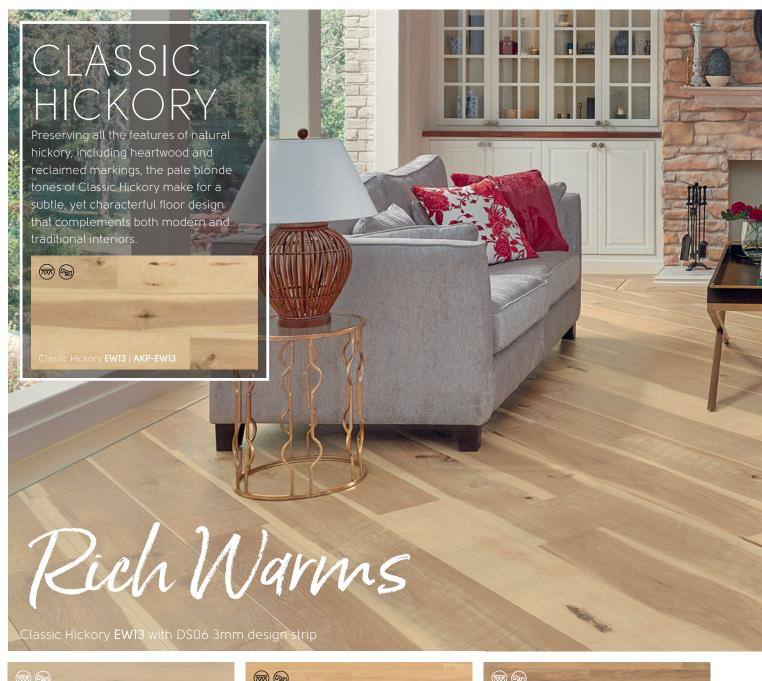



























( = available in GLUEDOWN product |











🕽 = available in GLUEDOWN product 📗 🐿 = available in RIGID CORE product















= available in GLUEDOWN product |



= available in RIGID CORE product











Woods and Stones with a

Soul and a Story















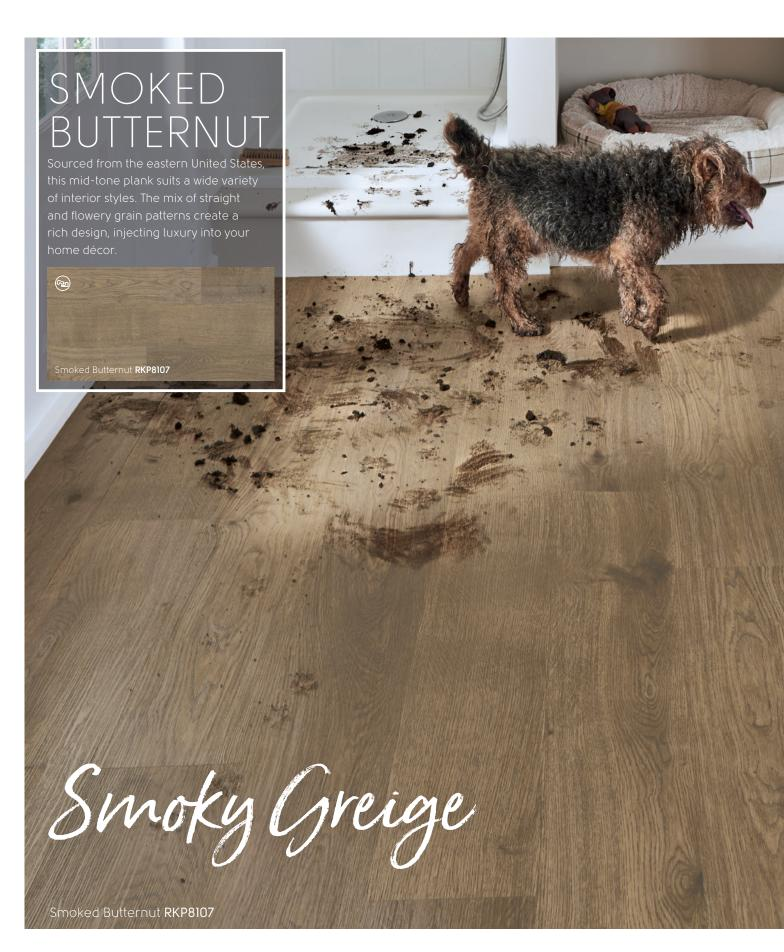










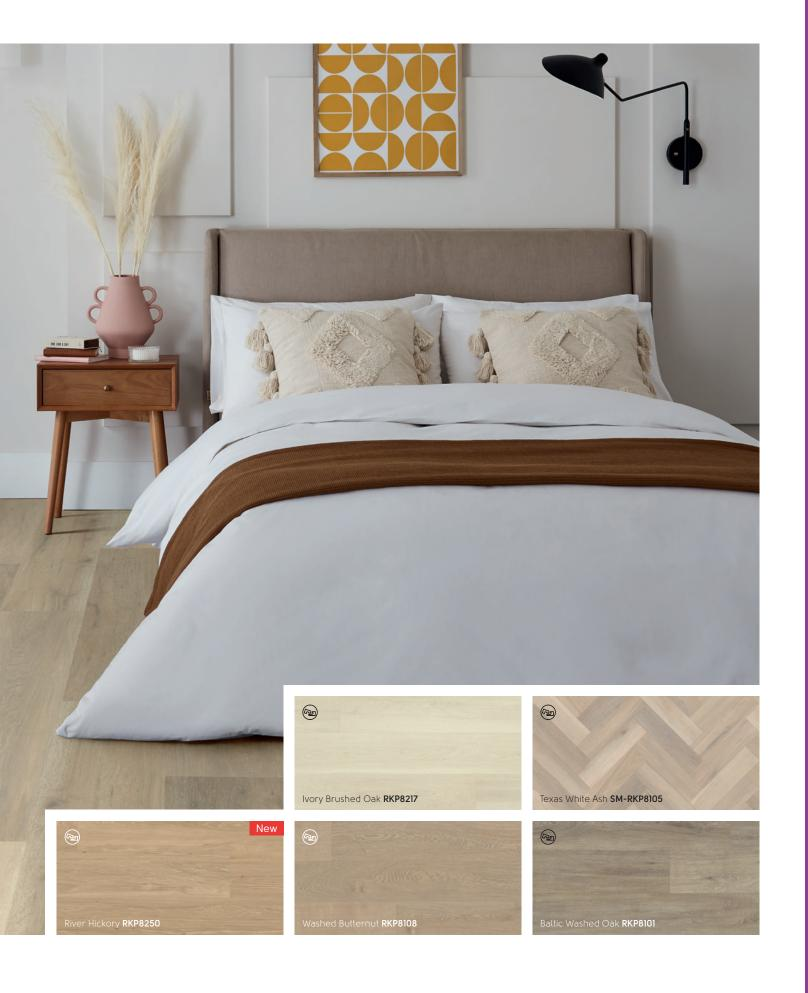
























































Woods with a

Soul and a Story










































Enduring American Style

and Performance













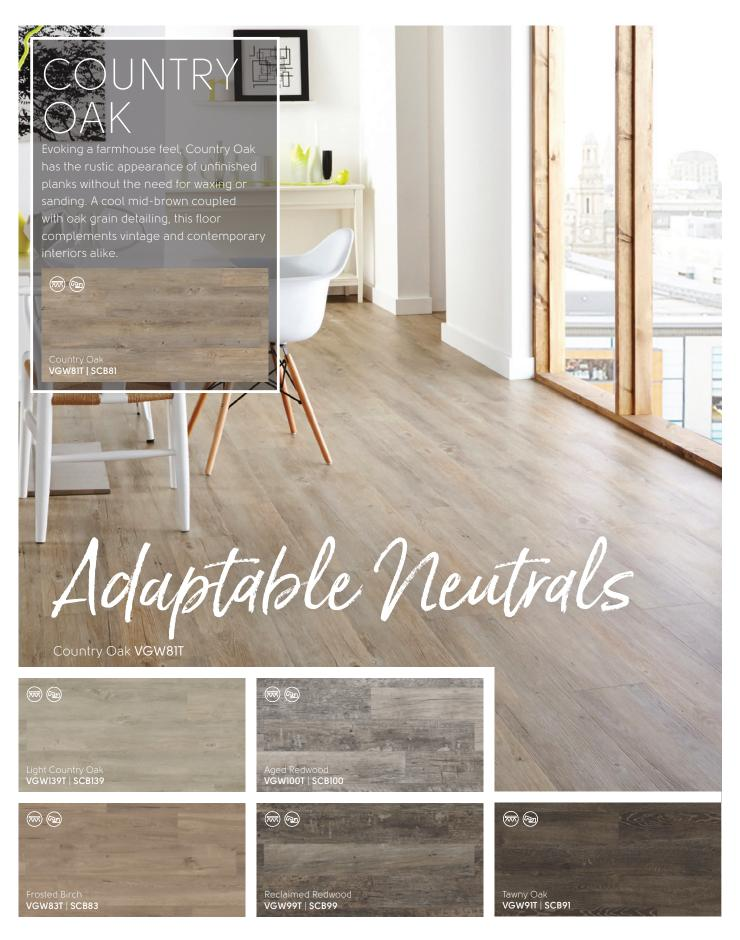








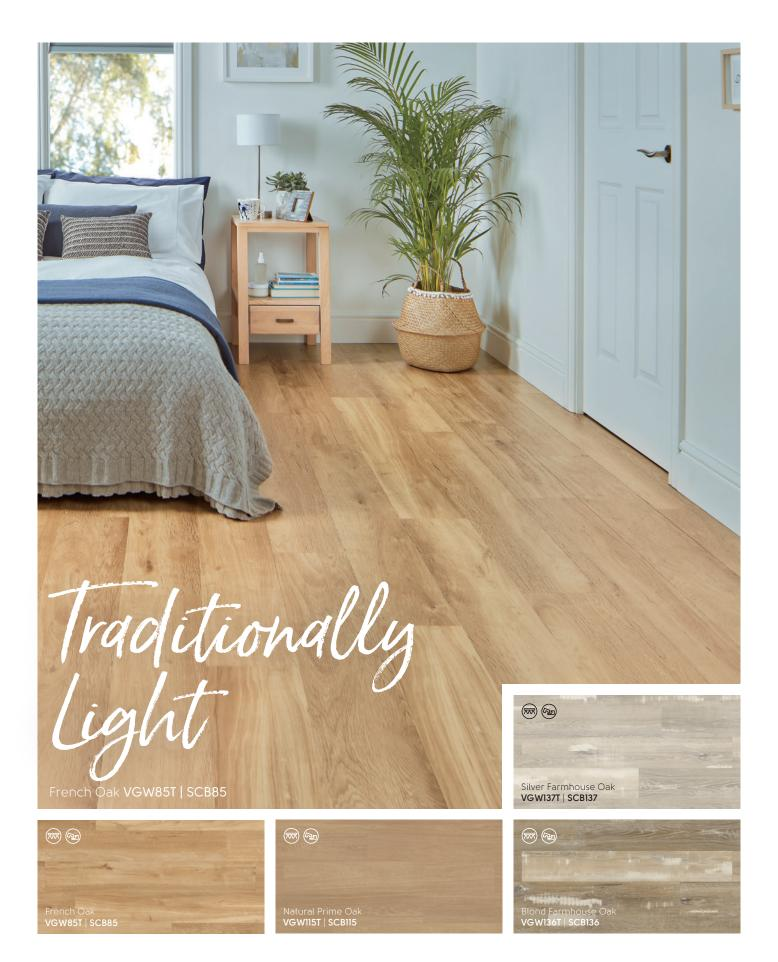







两 = available in GLUEDOWN product 📙








= available in GLUEDOWN product | = available in RIGID CORE product









Sought-after Designs Tailored to














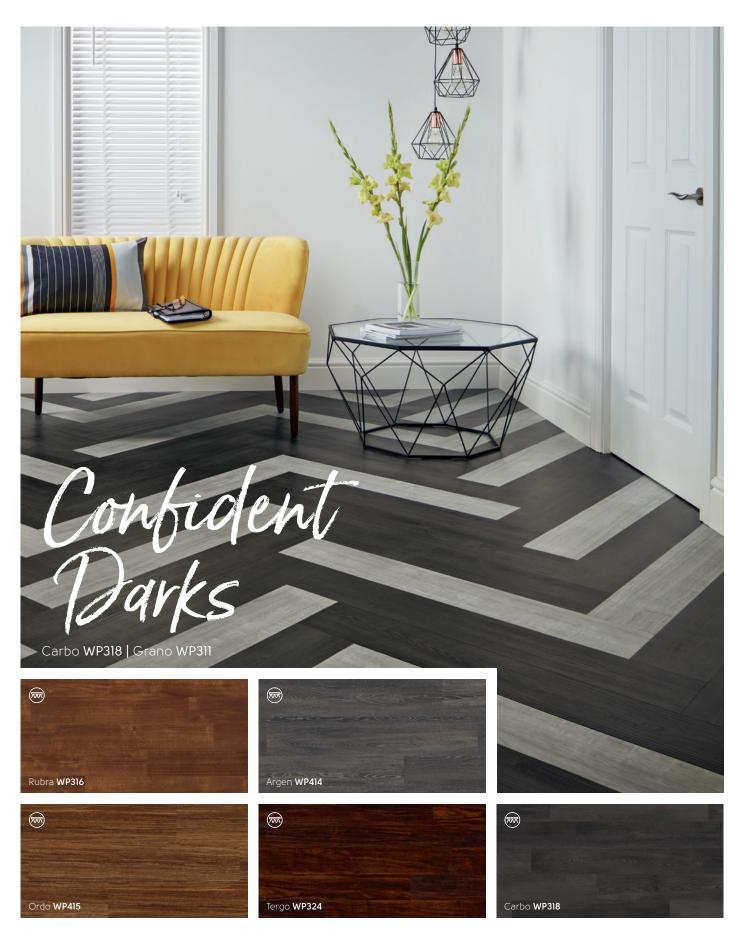




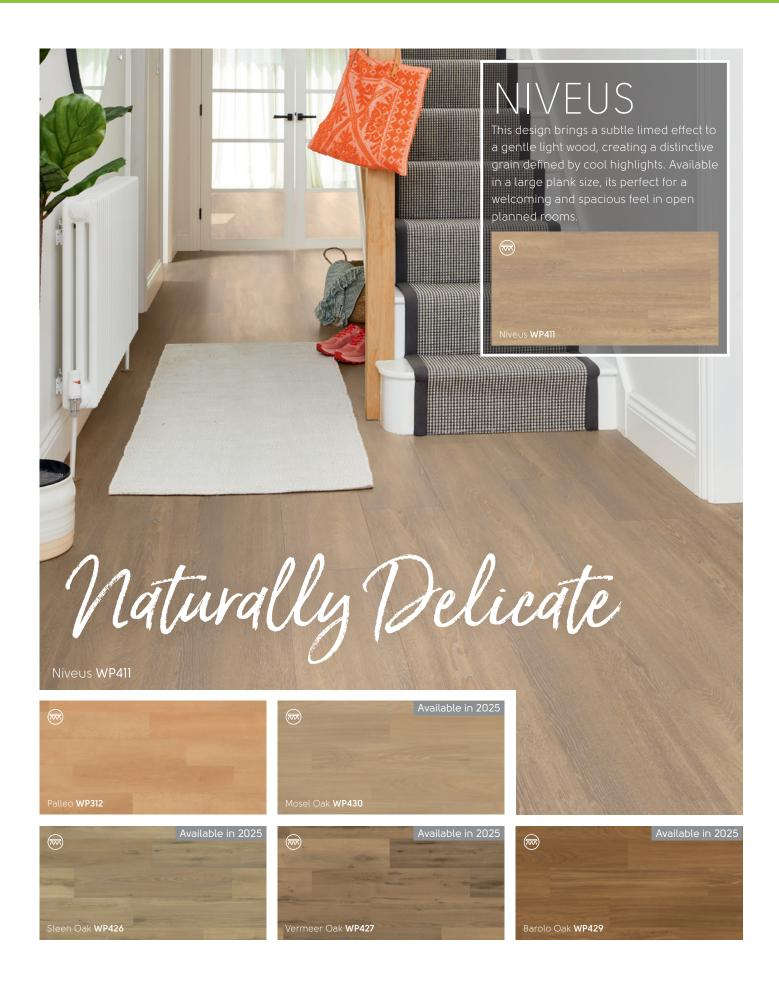














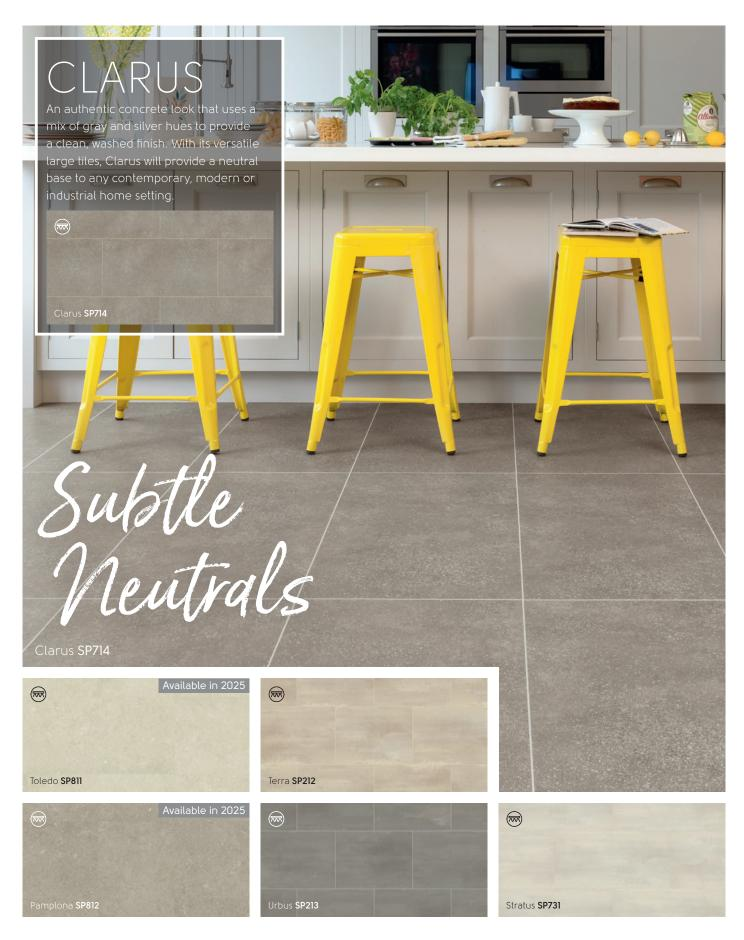






















= available in GLUEDOWN product





Effortlessly Stylish with

Universal Appeal
























🕽 = available in GLUEDOWN product 📗 🕪 = available in RIGID CORE product



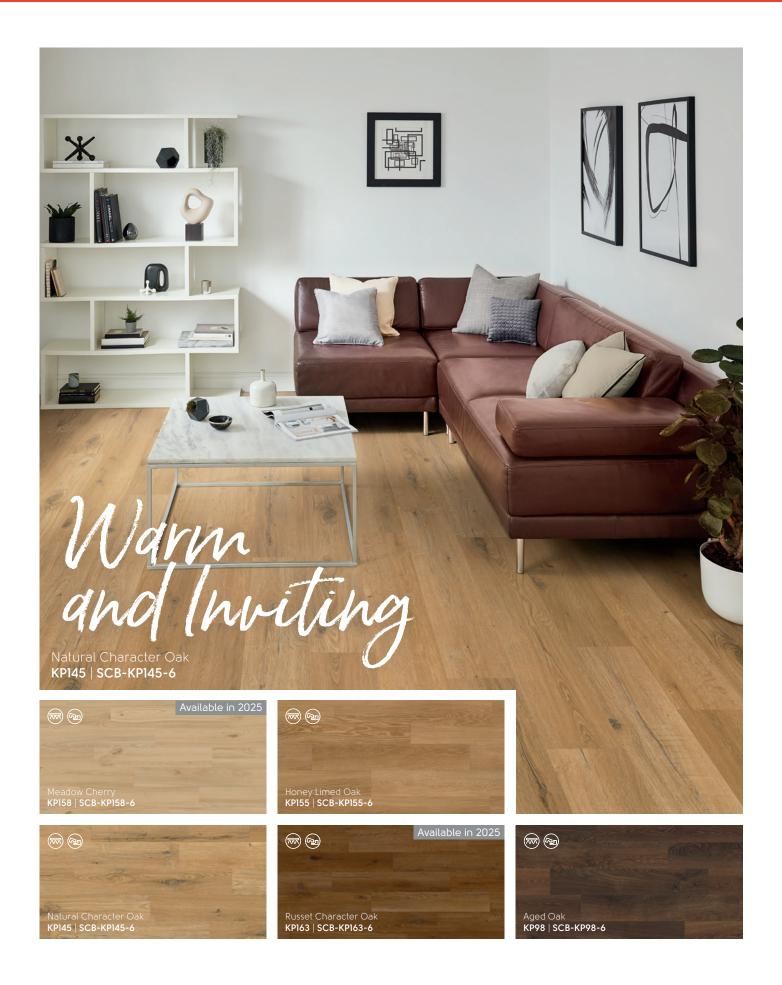






= available in GLUEDOWN product |









🕽 = available in GLUEDOWN product 📗 🐿 = available in RIGID CORE product















= available in GLUEDOWN product |





Where Classic Charm Meets

































Choose light-colored furniture and accessories to complement the pale tones in the floor or focus on the dark shades for a bold look.

















































French Grey Oak is a modern and stylish wood featuring subtle brown undertones and a hint of rustic charm to pair with a variety of design styles.







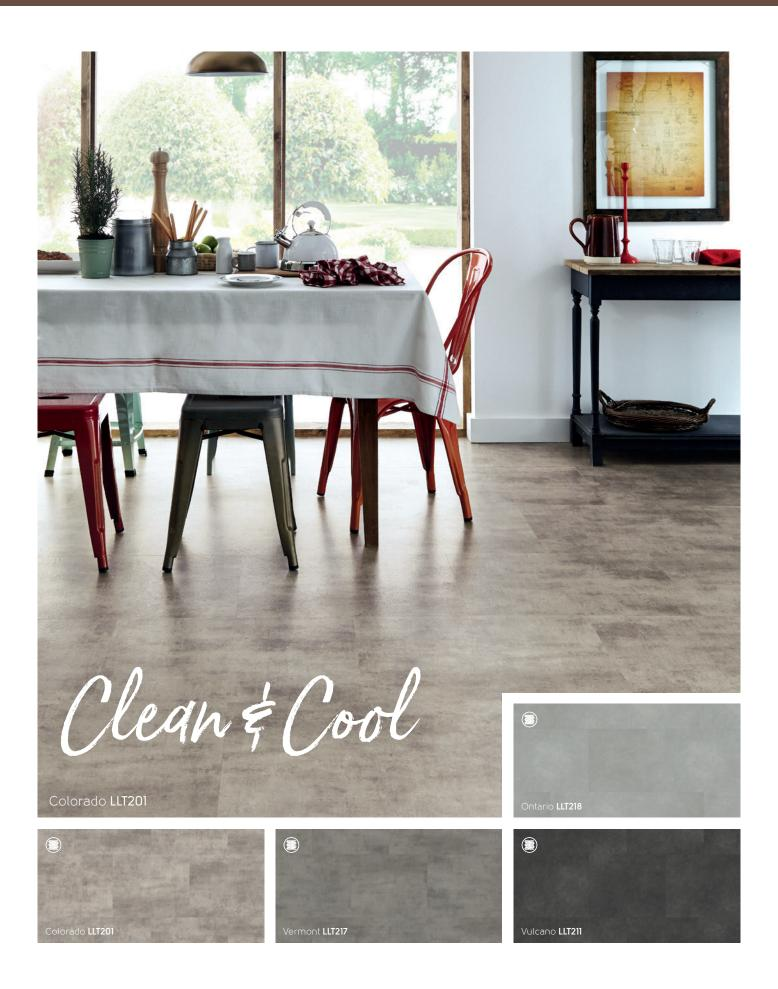














All of our ranges offer something a little different.

Quickly compare colors, plank and tiles sizes,
and installation formats for each of them.

# Art Select Wood




Thickness:

Wear layer:

7.0 mm 30mil (0.7mm)

Standard


# 48" x 4.5" (1219mm x 114mm)

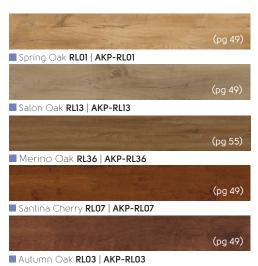


	(pg 54)
Canadian Maple RL49   AKP-RL49	
	(pg 54)
■ Natural Oak <b>RL48   AKP-RL48</b>	
Company of the Party of the Par	(pg 55)
Golden Kent Ash <b>RL44   AKP-RL44</b>	
	(pg 55)
■ Lorenzo Warm Oak RL51   AKP-RL51	
7	(pg 55)
■ Blended Oak RL50   AKP-RL50	



## 48" x 7" (1219mm x 178mm)

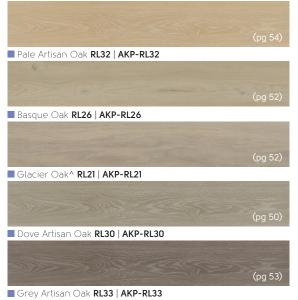




36" x 6" (915mm x 152mm)



## 56" x 9" (1422mm x 228mm)






<sup>^</sup> Please note: as a feature of the design, these products incorporate a high color variation between individual tiles.

# Art Select Stone









18" x 24" (457mm x 610mm) | (457mm x 600mm)



18" x 36" (457mm x 915mm)




<sup>^</sup> Please note: as a feature of the design, these products incorporate a high color variation between individual tiles.





#### 56" x 9" (1420mm x 225mm)

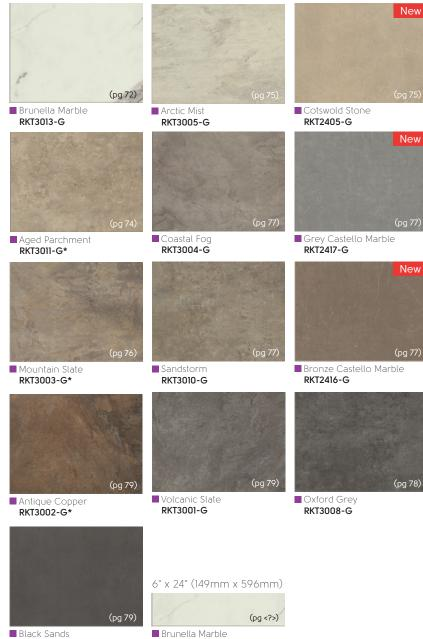




■ Braemar Oak **RKP8238\*** 

# Korlok Select Stone

18" x 24" (457mm x 600mm)



SM-RKT3013-G\*

New

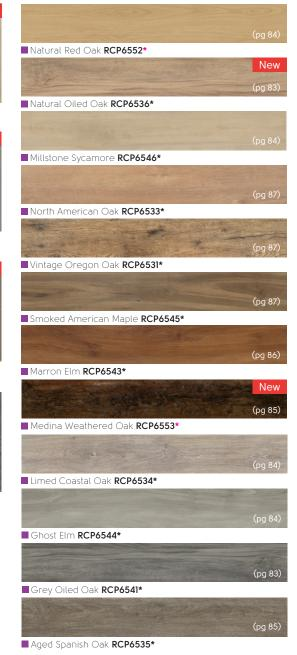
18" x 37" (457mm x 935mm)

RKT3006-G\*





48" x 7" (1220mm x 179mm)








Thickness: 3.0mm
Wear layer: 20mil (0.5mm)
Bevel: Micro



Thickness: 4.5 mm Wear layer: 20mil (0.5mm) Bevel: Micro

48" x 7" (1219mm x 178mm | 1220mm x 180mm)







## 36" x 4" (915mm x 102mm)



36" x 6" (915mm x 152mm)



Palleo WP312



Luteus WP321\*



■ Natural Walnut **WP326** 



Rubra WP316



Tergo WP324



Textum WP331



Grano WP311



■ Bleached Grey Walnut WP329



Canitia WP322



Ignea WP313



■ Washed Walnut **WP328** 



■ Tenebra Walnut **WP330** 



Carbo WP318

48" x 9" (1219mm x 228mm)



Niveus WP411



Rhine Oak **WP432** 



Mosel Oak WP430



■ Vermeer Oak **WP427** 



Steen Oak WP426



Leyster Oak **WP425** 



■ Bronze Teak **WP433** 



Barolo Oak WP429



Arrado WP325



Ordo **WP415\*** 



Argen **WP414** 



#### 3" x 18" (76mm x 457mm)



6" x 36" (152mm x 915mm)



18" x 24" (457mm x 610mm)



24" x 24" (610mm x 610mm)

Lutum SP218

(pg 107)







18" x 36" (457mm x 915mm)



Clarus **SP714** 




Stratus SP731



x 9" (229mm x 229mm)



12" x 12" (305mm x 305mm)



\*These products are not available in Canada.







Thickness: 4.5 mm Wear layer: 12mil (0.3mm)

36" x 6" (915mm x 152mm | 914mm x 150mm)



48" x 9" (1219mm x 229mm | 1220mm x 225mm)



<sup>^</sup> Please note: as a feature of the design, these products incorporate a high color variation between individual planks.








Thickness: 4.5 mm
Wear layer: 12mil (0.3mm)
Bevel: No

12" x 18" (305mm x 457mm | 305mm x 457mm)







Available in 2025





■ Natural Limestone \$T33 | SCB-\$T33-G





Olten Stone **ST24\*** | **SCB-ST24-G\*** 



■ Grey Riven Slate **ST16 | SCB-ST16-G** 

■Cumbrian Stone ST14 | SCB-ST14-G

■ Bern Stone ST30\* | SCB-ST30-G\*



# Karndean LooseLay Wood



59" x 10" (1500mm x 250mm)\*






# Karndean LooseLay Wood



41" x 10" (1050mm x 250mm)\*\*



\*\* Actual product size: 41.34" x 9.85" These products are not available in Canada.



# Karndean LooseLay Stone



20" x 24" (500mm x 610mm)



<sup>^</sup>Please note: as a feature of the design, these products incorporate a high color variation between individual tiles.

\*These products are not available in Canada

## Design Strips

### Compatible with:



These design strips are available for use with all of our gluedown floors, in 3mm and 10mm widths.




Available in 2025

### Compatible with:




Grout strips are 3mm wide and available for use with Art Select\*, Opus and Knight Tile gluedown floors.

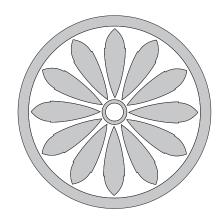


<sup>\*</sup> Due to Art Select beveled edge, these strips can only be used between planks or tiles and not along a cut edge.

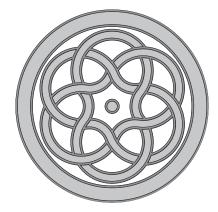
### **Decorative Features**



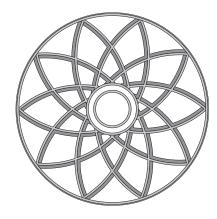
Cartwheel with border



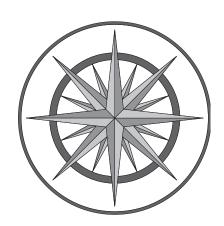
Cartwheel



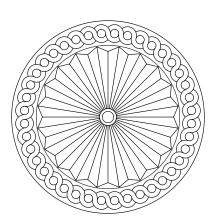
Celtic



Galaxy



Star




Nexus



# Decorative Borders

Border		Use with		Made up of	Width	Length
Dark Mackintosh		•	ST13	ST14/ST13/DS10	2 1/16"	37"
Dark Mackintosh		•	STI4	STI4/STI3/DSI0	2 1/16"	37"
Dark Mosaic		•	STI2	STI2/STI3/STI4/DSI0	]"	35 ½"
Dark Mosaic		•	ST13	STI2/STI3/STI4/DSI0	]"	35 ½"
Dark Mosaic		•	STI4	STI2/STI3/STI4/DSI0	]"	35 ½"
Diamond	<b>*</b>	•	HERITAGE	SPI15/V20	4 1/4"	33.94"
Light Mackintosh		•	ST13	ST13/ST14/DS10	2 1/16"	37"
Light Mackintosh		•	STI4	ST13/ST14/DS10	2 1/16"	37"
Light Mosaic		•	ST12	STI1/STI2/STI3/DS10	]"	35 ½"
Light Mosaic		•	ST13	ST11/ST12/ST13/DS10	]"	35 ½″
Windsor		•	STI6	STI6/DS12	2"	36"



### Cleaning and Maintaining Your Karndean Floor

Karndean Designflooring is durable and easy to look after. Unlike carpet, our hygienic floors do not hold dust, dirt pollen or other allergens. Our K-Guard+® enhanced surface treatment helps protect against everyday wear, spills and scuffs, giving you peace of mind that your Karndean floor will look great for years to come.

A regular sweep and mop with Karndean Clean or other pH neutral, fragrance free cleaner approved for use with vinyl floors is all you need to keep your Karndean floor looking its best and free of germs, including COVID-19. Visit the cleaning and maintenance section of our website where you can watch videos and view answers to frequently asked questions.

www.karndean.com/cleaning

### Karndean Designflooring Floor Care Kits

Over time you may want to treat your floor to some extra care. Our Floor Care Kits contain Karndean Clean, Karndean Remove and Karndean Refresh solutions, and are available to order through your retailer.

Karndean Clean can be used for routine maintenance. We recommend using Karndean Remove and Karndean Refresh to rejuvenate your floor every six to twelve months, depending on wear.





# Homeowner help at www.karndean.com

#### Find a Karndean retailer

Use our online search tool to find a retailer in your area. Just enter your ZIP code or town in the search field.

www.www.karndean.com/findaretailer



### Order free swatch samples

Get a firsthand look and feel at your favorite Karndean designs with free samples shipped directly to your home.

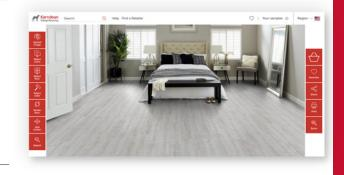
www.karndean.com/samples



### Visualize Karndean in your home

Our Floorstyle visualizer allows you to see our designs in a variety of living spaces – including your own by uploading a photo.

www.karndean.com/floorstyle



### Inspiration, tips and new products:



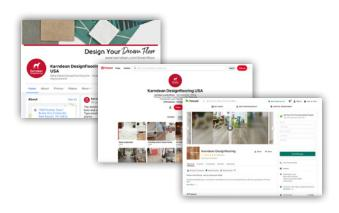
Get inspired: Follow us on Instagram karndean\_USA



Follow our boards on Pinterest karndeanUSA



Like us on Facebook karndeandesignflooring USA



#### Color & Pattern Reproduction

Our products are inspired by wood and stone from around the world. Just as variation in color and detail enhance the natural beauty of wood and stone, there can be similar variation apparent when our flooring is installed.

We continually enhance and develop our wood- and stone-inspired designs. As such, products can be discontinued. Please visit our website to confirm availability.

Karndean Designflooring owns all designs, which are protected by copyright.





### Visualize It Virtually

Use our Floorstyle visualizer to see your favorite Karndean designs in a variety of spaces – including your own by uploading a photo.



Corporate Headquarters and Showroom 1100 Pontiac Court, Bushy Run Corporate Park, Export, PA 15632 Phone: 888-266-4343 Fax: 800-887-7043

West Coast Distribution and Showroom 4230 N 5th Street, Suite 100, North Las Vegas, NV 89030 Fax: 702-248-8534

Central Distribution and Showroom 14201 Sovereign Road, Suite 141, Fort Worth, TX 76155 Fax: 817-553-3920

Karndean Designflooring Canada #3-3250 Harvester Road, Burlington, Ontario, L7N 3W9 Phone: 866-819-6825 Fax: 905-336-2180







www.karndean.com



Front cover: Bronze Teak WP433 | Back cover: Canvas Oak RL34 | AKP-RL34